

ITA120-GC-10C-EL | DATASHEET

Area scan camera 12.3MP, Sony IMX304, CMOS Global shutter, 1.1", Color, 1 GigE, POE, C mount, with integrated liquid lens controller





GEN**<i>**CAM







KEY FEATURES

KEY ADVANTAGES

MADE IN ITALY Cameras designed and manufactured in Italy by Opto Engineering.

EASY INSTALLATION Built-in liquid lens control: no external driver needed.

TOP QUALITY SERVICE 5 years warranty.

HIGH ROBUSTNESS

Aluminum body & steel lens mount, shock & vibration certified, wide temperature range.

MAXIMUM CONNECTIVITY Isolated PoE supply, broad range of I/Os.

HIGH PROCESSING CAPABILITY Large on-board image buffer, large FPGA.

EXCELLENT QUALITY/PRICE RATIO

The ITALA-G.EL series is a series of GigE Vision industrial cameras with integrated liquid lens control designed and built in Italy by Opto Engineering®.

1 GigE	12-24 4 Volt	PoE	12-BIT				1 2 +	1 2 3
1 GIGE	12-24 VOLT	POWER OVER ETHERNET	12-BIT DEPTH	BURST	IMAGE COM- PRESSION	FAST TRIGGER MODE	DUAL EXPOSURE	SEQUENCER
	Ō						++	
PRECISION TIME PROTOCOL	SCHEDULED ACTION COMMAND	REGION OF INTEREST	BINNING AND DECIMATION	CHUNK DATA	AUTO WHITE BALANCE	COLOR CORRECTION MATRIX	LIQUID LENS CONTROLLER	AUTOFOCUS
I I I I I I I I I I I I I I	nnn nnn	API C	API C++	API C#	API python ⁻			
OPTO ISOLATED I/O	ENCODER	API C	API C++	API C#	API Python	WINDOWS	LINUX	

All product specifications and data are subject to change without notice to improve reliability, functionality, design or other. Photos and pictures are for illustration purposes only. Data are reported by design, actual lens performance may vary due to manufacturing tolerances.

ITA120-GC-10C-EL | DATASHEET



SPECIFICATIONS

Sensor Specification

Megapixel		12.3		
Resolution		4112 x 3008		
Sensor format		1.1"		
Sensor diagonal	(mm)	17.6		
Pixel size	(µm)	3.45		
Sensor model		IMX304		
Sensor type		CMOS		
Shutter		Global		
Chroma		Color		

Connectivity RJ45 Data connector Data interface 1 GigE I/O connector 12-pin Hirose 2x opto-isolated input I/O interface 1x opto-isolated output Serial interface no Liquid lens controller yes (EL-3-10, EL-16-40) Enconder interface yes, incremental Power supply (V) 12-24, PoE (IEEE 802.3af class 2) Max power consumption² (W) 5.6

Filter		IR cut		
Frame rate ¹	(fps)	9.5		
Frame rate burst	(fps)	13		
Exposure time		1.51 µs - 10 s		
ADC resolution	(bit)	10/12		
Dynamic range	(dB)	69.6		
Gain range	(dB)	0-48		
SNR	(dB)	40.0		
Image buffer	(MB)	384		
Image processing		Binning, decimation, ROI, gamma, black level, LUT, defective pixel correction, white balance, color corection matrix		
Pixel formats		Mono 8/10/12, RGB8, Bayer GR 8/10p/10Packed/12p/12Packed, YUV 422Packed		
Chunk data		yes		
User sets		3		
Timers/Counters		2/4		
Synchronization		Free run, software trigger, hardware trigger, PTP (IEEE 1588)		

Compliance

Standards		GigE Vision 2.2, GenICam, GenTL			
Client software		ITALA View or other GigE Vision 2.x software			
Operating systems		64-bit Windows 10/11			
Operating systems		Ubuntu 18.04/20.04/22.04			
		EN 60068-2-27			
Shock and vibra	tion	EN 60068-2-6			
		EN 60068-2-64			
Warranty	(years)	5			

Mechanical Specifications

Mount		C		
Dimensions	(mm)	40.5 x 40.5 x 51.2		
Clamping system		16x M3 threaded holes (on all sides)		
Mass	(g)	142		

Environment

Camera Specification

Operating temperature ³	(°C)	-25 - +65
Storage temperature ⁴	(°C)	-10 - +60
Operating relative humidity	(%)	20-80, non condensing
IP rating		IP30

¹ Color-model's fps are calculated using BayerRG8 pixel format

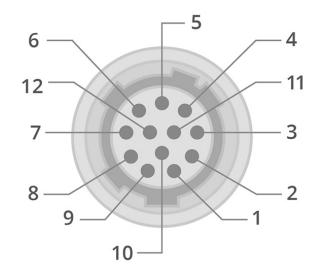
² Measured with 24V power supply and liquid lens connected to the camera

³ Case temperature, measured on the front part of the camera body ⁴ Ambient temperature

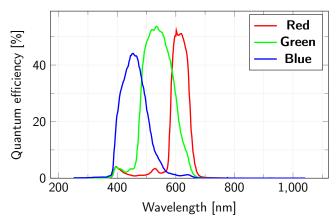
All product specifications and data are subject to change without notice to improve reliability, functionality, design or other. Photos and pictures are for illustration purposes only. Data are reported by design, actual lens performance may vary due to manufacturing tolerances.



HIROSE PINOUT



SENSOR QUANTUM EFFICIENCY



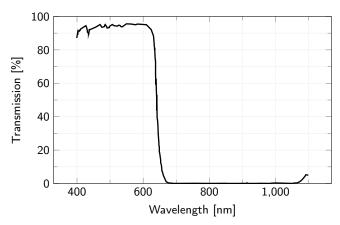
RECOMMENDED ACCESSORIES

Opto-Engineering[®] suggests the following accessories to power the camera:

- **RT-A72-0418-05**, Ethernet cable, CAT6A, industrial level, high flexible cable with screw, 5 m
- **RT-A65-7105-05**, I/O cable, side 1 HIROSE 12 pin, side 2 cable end, 5 m
- **RT-POE15M-1AFE-R**, 15.4W Single Port Power-over-Ethernet IEEE802.3af Power Injector

Pin	Signal
1	GND
2	+VIN
3	Lens -
4	Opto IN 0
5	Lens +
6	Opto OUT 0
7	Opto REF GND
8	Lens SCL
9	Lens SDA
10	Opto REF V+
11	Opto IN 1
12	Lens +3.3V

FILTERS TRANSMISSION



COMPATIBLE PRODUCTS

Full list of compatible products available here.



A wide selection of innovative machine vision components.

All product specifications and data are subject to change without notice to improve reliability, functionality, design or other. Photos and pictures are for illustration purposes only. Data are reported by design, actual lens performance may vary due to manufacturing tolerances.